

02nd July, 2018 GIL/2018-19/055

To,

GRAVITA INDIA LTD.

Corp. Office: 402, Gravita Tower, A-27 B, Shanti Path.
Tilak Nagar, JAIPUR-302 004, Rajasthan (INDIA)

Phone: +91-141-2623266, 2622697 FAX: +91-141-2621491 6-mail: info@gravitaindia.com Web.: www.gravitaindia.com

CIN: L29308RJ1992PLC006870

The BSE Limited
Phiroze Jeejeebhoy Towers
Dalal Street
The National Stock Exchange of India Ltd.
Exchange Plaza, C-1, Block G,
Mumbai- 400 001
Bandra- Kurla Complex
Bandra(east)
Scrip Code- 533282
Mumbai- 400 051
Fax No.: 022-26598237/38
Company Code- GRAVITA

Sub: Intimation of Schedule of Analyst/ Institutional Investor Meeting

Dear Sir,

Pursuant to Regulation 30(6) of Securities and Exchanges Board of India (Listing Obligation and Disclosures Requirements) Regulations, 2015, we hereby disclose the schedule of Analyst / Institutional Investor meeting with the Company as under:

Date of Meeting	Name of Party	Place		
3 rd July 2018 to 5 th July 2018	Various Institutional Investors	Mumbai		

We are also enclosing herewith investor presentation for your record and same shall be uploaded on the website of the company i.e. www.gravitaindia.com

Kindly note that above is subject to change, if any.

This is for your information and record.

Thanking You.

Yours Faithfully

For Gravita India Limited

Nitin Gupta

Company Secretary

ACS: 31533

Encl: As above



Corporate Profile



We Recycle to Save Environment

Presentation Structure





Corporate Overview



Business Overview



Industry Overview



Growth Strategy



Corporate Overview **Key Highlights**

Leader in Indian Lead Recycling Industry Established in 1992.

Global Manufacturing and Marketing footprints

Executed Turnkey Eco-friendly Lead Recycling Projects across the Globe

Anchored by enthusiastic and motivated team of experienced professionals

More than 63% revenue flow from International market. Revenue CAGR 36% & PAT CAGR is 33% in last 10 Years.

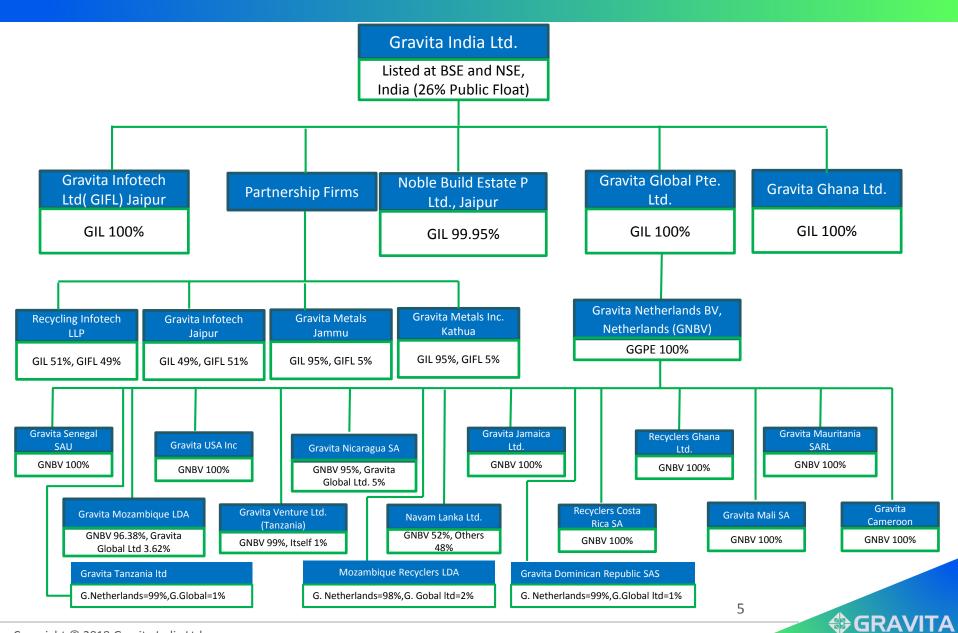
The company's product caters to the Auto, Telecom, Power, Nuclear and Medical industry.

High Standards of Corporate Governance and Corporate Social Responsibility

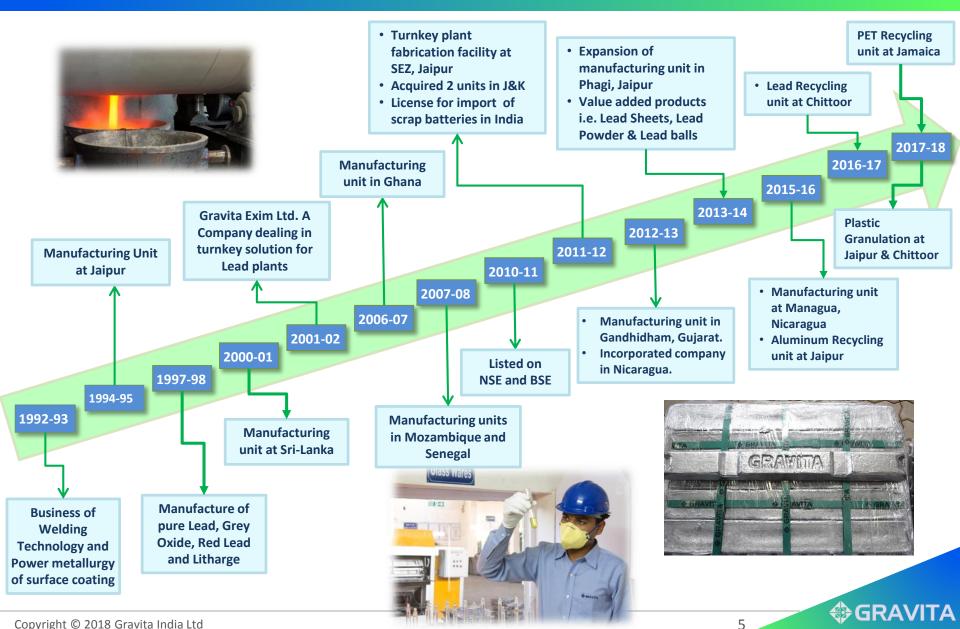
Listed in India's Prestigious Stock Exchanges BSE & NSE in 2010



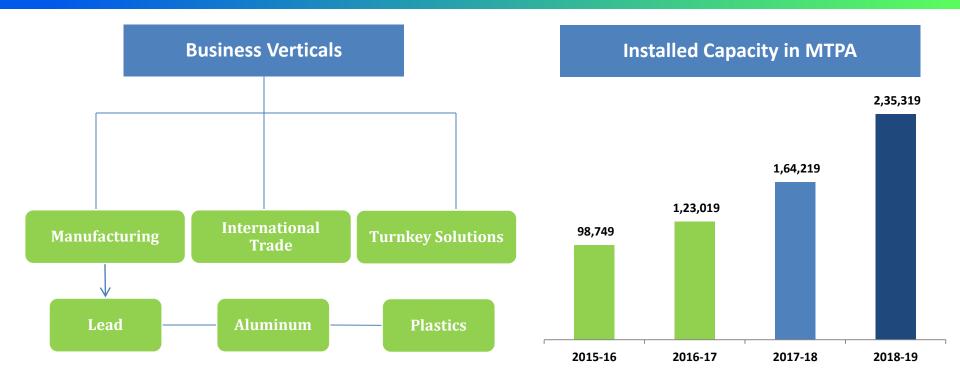
Corporate Overview About Us



Key Milestones



Corporate Overview About Us



	2016-17			2017-18			2018-19		
	Lead	Aluminum	Plastics	Lead	Aluminum	Plastics	Lead	Aluminum	Plastics
India	89,419	6,000	-	107,819	12,000	6000	96,319	12,000	21,000
Overseas	24,000	-	3,600	24,000	-	14,400	60,000	7,600	38,400
Sub Total	113,419	6,000	3,600	131,819	12,000	14,400	156,319	19,600	59,400
Total Capacity	123,019		164,219			235,319			



Dr. M. P. Agarwal (Chairman)

- M.B.B.S. in 1956 and then M.D. in General Medicine
- Worked in the Department of Medical & Health, Government of Rajasthan from 1958 to 1992
- Engaged himself in the business of Lead Manufacturing and trading with his technocrat son to gather vast 25 years of experience in the Lead Metal Industry
- Guiding force and source of inspiration to the Gravita Team



Mr. Rajat Agrawal (Managing Director)

- B.E. (Mech) from MREC. He has led Gravita since 1992
- Instrumental in leading the company to becoming the #1 player in the lead recycling industry in India
- Astute stategist with over 25 years of experience in the industry
- Oversees general management and strategic initiatives

Key Management Personnel



Mr. Vijendra Singh Tanwar (Director, New Business Development)

- A Commerce Graduate with a penchant for business development
- 26 years of Experience in Business Development & Business analysis
- Oversees Latin American Centres



Mr. Naveen Prakash Sharma (SBU Head-Aluminium)

- 25 years of experience of working within the Mining and Metals industry
- BE (Metallurgy) from MREC, Jaipur and MBA from R.A. Poddar Institute of Management, Jaipur
- Joined Gravita India Limited in 2006. Prior to Gravita, he worked in various capacities at Hindalco Industries Limited, Pennar Aluminum and Finolex Cables



Mr. Yogesh Malhotra (SBU Head - Plastics)

- Over 24 years of National and International experience and expertise in the Asia Pacific markets are vital assets for our organization
- Engineering graduate with a BE (Mechanical) degree from MNIT, Jaipur and an MBA from National University of Singapore, Singapore
- Prior to Joining Gravita in 2012, he served in various capacities at Blue Star, Castrol and Eurochem

Key Management Personnel



Mr. Vijay Kumar Pareek (SBU Head - Lead)

- A wealth of experience of over 25 years in the sales and marketing sphere
- Joined Gravita India Limited in 2012, having previously been employed at Larsen & Tubro, Grasim and The Aditya Birla Group
- BE Metallurgy (Gold Medalist) from MREC, Jaipur and an MBA from Global U21, Singapore



Mr. Sandeep Chaudhary (Vice President, Procurement, Imports)

- BE (Civil) from MREC, Jaipur and is a life member of the Indian Concrete Institute, The Institute of Engineers and the Indian Roads Congress
- Over 24 years of experience within the real estate, infrastructure and civil construction industry
- Associated with Gravita India Limited since 2009. Prior to which he was worked at Ansal API,
 Omaxe and DLF



Mr. Sanjay Singh Baid (Vice President, Overseas Operations)

- 24 years of experience in the manufacturing and metallurgy sphere. His knowledge of the domestic market is a key differentiator for Gravita
- Joined Gravita India Limited in 2012. Prior to Gravita, he has worked in various capacities at JSW Steel Limited, Hero Cycles and Comet Steel Limited
- BE (Metallurgy) from MREC, Jaipur



Mr. Sunil Kansal (Chief Financial Officer)

- Over 23 years of experience in a gamut of activities covering all financial aspects
- Qualified Chartered Accountant and holds Bachelors and Masters Degrees in Commerce from Rajasthan University
- Joined Gravita in 2008 as Deputy General Manager, Finance and prior to this he was engaged with Jaipur Rugs Company Pvt Ltd.



Global Collection Network





66 Global access to cheaper raw material. 99

Manufacturing Facilities



Americas

- Nicaragua
- Jamaica
- Costa Rica
- Dominican Republic

Africa

- Ghana
- Senegal
- Mozambique
- Tanzania
- Mauritania
- Mali

Asia

- India (Jaipur, Rajasthan)
- India (SEZ, Jaipur, Rajasthan)
- India (Jammu, J&K)
- India (Kathua, J&K)
- India (Gandhidham, Gujarat)
- Sri Lanka
- India (Chittoor, AP)
- India (Mundra, Gujarat)

EXISTING PLANTS

UPCOMING VENTURES



Existing Manufacturing facilities across 7 Countries and 3 Continents.



Indian Manufacturing Facilities



Gravita India Ltd Unit -I

- Flagship plant at Jaipur, Rajasthan
- Manufacturing of Re-melted Lead, Pure Lead, Lead Alloys, Lead Sheet, Lead powder, Lead Shots, Lead oxides, Aluminum Alloy Ingots, Plastic Granules.
- 53,319 MTPA Capacity



Gravita India Ltd Unit -II

- Established at Gandhidham, Gujarat
- Manufacturing of Pure Lead and Lead Alloys
- 70 KM from Mundra Port for efficient logistics
- 19,500 MTPA Capacity



Gravita India Ltd Unit -IV

- Established at Chittoor, Andhra Pradesh
- Manufacturing of Pure Lead, Lead Alloys and Plastic Granules
- 160 KM from Chennai Port for efficient logistics
- 28,000 MTPA Capacity

Indian Manufacturing Facilities



Gravita India Unit-III (SEZ Unit)

- Established at Special Economic Zone, Jaipur
- Manufacturing and supply of Turnkey projects and engineering solutions.



Gravita Metals

- Manufacturing of Pure Lead and Lead Alloys
- Fiscal benefits available in J&K
- 19,000 MTPA Capacity



Gravita Metal Inc.

- Acquired Lead Recycling plant at Kathua, J&K
- Manufacturing of Re-melted Lead Ingots, Pure Lead and Lead Alloys
- Fiscal benefits available in J&K
- 6,000 MTPA Capacity

Overseas Manufacturing Facilities



Navam Lanka Ltd.

- Established at Mirigama Industrial Zone, Sri Lanka
- Manufacturing of Re-melted Lead Ingots, Pure Lead and Lead Alloys
- 9,000 MTPA Capacity



Gravita Ghana Ltd.

- Established at Tema, Ghana
- · Benefits of Free Zone
- Manufacturing of Re-melted Lead Ingots and Trading of Non Ferrous Metal Scrap
- 6,000 MTPA Capacity



Gravita Mozambique LDA

- Established at Maputo, Mozambique
- Manufacturing of Re-melted Lead Ingots and Trading of Non Ferrous Metal Scrap
- Recently shifted its operations to Free Zone at Maputo
- 4,500 MTPA Capacity

Overseas Manufacturing Facilities



Gravita Senegal SAU

- Established at Dakar, Senegal
- Manufacturing of Refined Lead Ingots and Plastic Granules
- 4,500 MTPA Capacity



Gravita Nicaragua S.A.

- Established at Managua, Nicaragua
- Manufacturing of PET Flakes, Plastic Granules and trading of Non Ferrous Metals
- 9,600 MTPA Capacity



Gravita Jamaica Ltd.

- Established at Jamaica
- Manufacturing of PET Flakes & Plastic Granules
- 4,800 MTPA Capacity

Global Sales Footprint



- Brazil
- Chile
- Honduras
- Nicaragua
- Trinidad & Tobago
- United States

- Algeria
- Egypt
- Ethiopia
- Ghana
- Kenya
- Madagascar

- Nigeria
- Senegal
- South Africa
- Sudan
- Tanzania
- Uganda
- · Mozambique · Zambia
- **Oceania**
- Australia

SEBANG

- Bangladesh
- China
- India
- Indonesia
- Iran
- Iraq
- Japan
- Jordan
- Kazakhstan
- **Kuwait**
- Malaysia
- Myanmar
- Pakistan

- **Philippines**
- Qatar
 - Sri Lanka Saudi Arabia
 - **Singapore**
 - South Korea
 - Taiwan
 - **Thialand**
 - Turkey UAE
 - Uzbekistan
 - Vietnam
 - Yemen

Europe

- Albania
- Belgium
- Croatia
- Germany
- Hungary
- Ireland
- Italy
- Kosovo
- Netherlands
- Poland
- Russia
- Spain









POLYCAB









TOYOTA

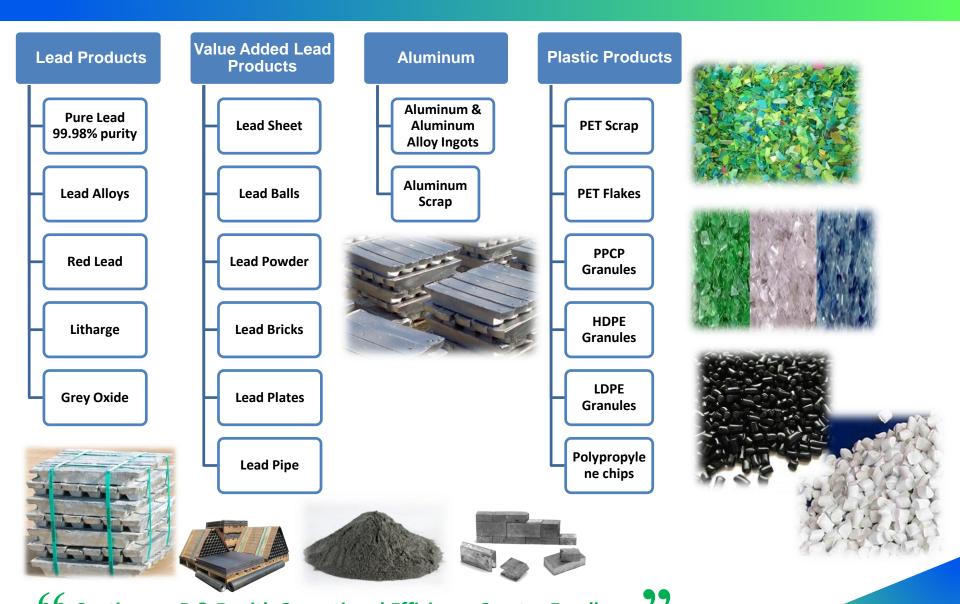








Product Spectrum

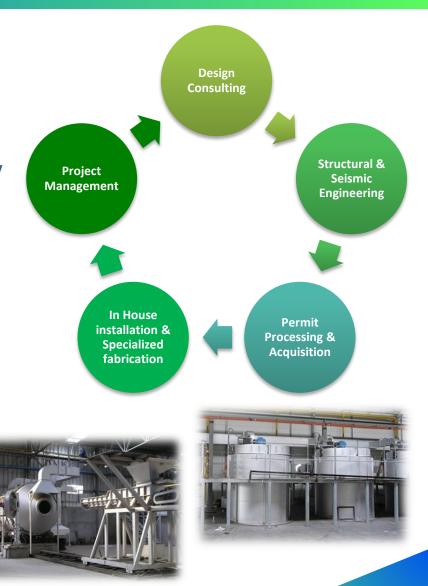


19

Turnkey Solutions

- Manufacturer of Eco-friendly Lead Recycling plants &
 Pollution Control equipment.
- Turnkey plants established in 40+ countries.
- Full compliance with Regulatory, Technical and safety norms.
- Customer Support & Technical Consultancy.





Recognitions, Awards & Certifications

- Star Export House Recognized by Govt. of India
- COSIA Entrepreneurship Appreciation Award 2011
- MSME National Award 2010
- Business Excellence Award
- Business Today Green SME Award
- Udyog Bharti Award
- Indian Achievers Award
- Business Leadership Award
- Niryat Shiromani Award
- Rastriya Vikas Ratan Award
- Non Ferrous Best Performance Award 2014-15
- Niryat Shree Award for the 2nd time by President of India.
- Best Employer 2015 Award .
- FIEO Northern Region Export Excellence Award 2016

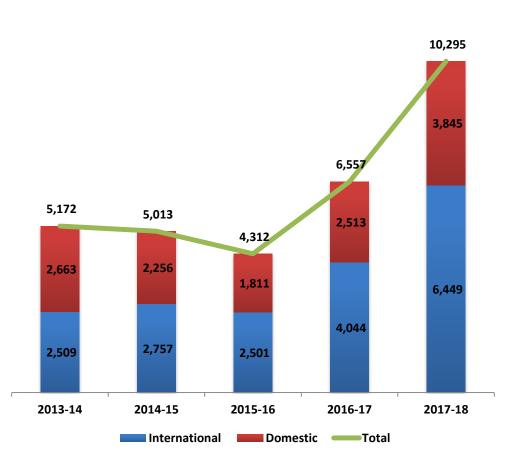


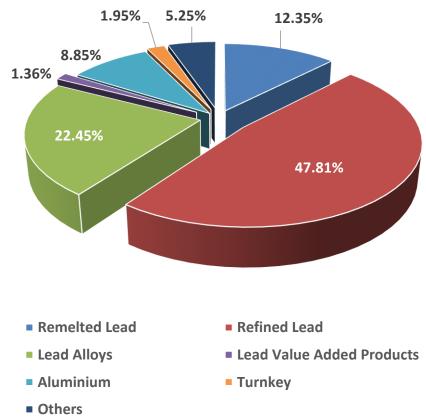


Revenue Overview

Revenue Analysis (In INR Millions)

Product-wise Revenue FY 2017-18



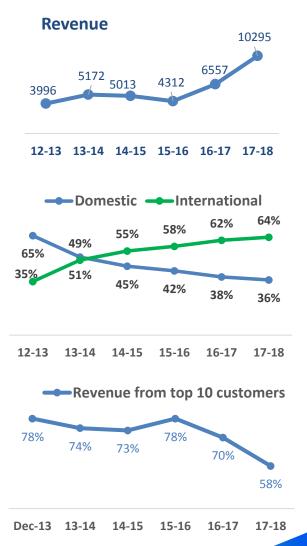


Copyright © 2018 Gravita India Ltd

Profit & Loss Statement

INR Million

5 11 1	Year Ended					
Particulars	31.03.2013	31.03.2014	31.03.2015	31.03.2016	31.03.2017	31.03.2018
Total Operating Income	4098.74	5,481.12	5,282.61	4,513.40	6,881.35	10,294.79
Y-o-Y Growth	52.53%	33.73%	-3.62%	-14.56%	52.46%	49.60%
Excise Duty	102.94	309.35	269.73	201.42	333.02	120.74
Cost of Raw Material	2,743.45	4,018.88	4,006.84	3,095.27	5,058.29	8,347.37
Purchase of Stock in Trade	657.75	257.63	339.48	403.45	135.45	180.2
Change in Inventory	-163.15	-43.62	-94.41	79.72	-41.7	-442.21
cogs	3,238.05	4,232.89	4,251.91	3,578.44	5,152.04	8,085.36
Gross Margin	757.75	938.88	760.97	733.54	1,396.29	2,088.69
Gross Margin %	18.49%	17.13%	14.41%	16.25%	20.29%	20.29%
Employee Expenses	173.44	218.92	251.51	245.75	358.097	520.568
Other Expenses	228.9	306.05	321.11	327.46	484.5	681.1
Total Expenses	402.34	524.97	572.62	573.21	842.60	1201.67
EBITDA	355.41	413.91	188.35	160.33	553.69	887.02
EBITDA %	8.67%	7.55%	3.57%	3.55%	8.05%	8.62%
Depreciation	21.87	60.34	63.63	67.09	58.53	86.9
EBIT	333.54	353.57	124.72	93.24	495.16	800.12
EBIT %	8.14%	6.45%	2.36%	2.07%	7.20%	7.77%
Other Income	30.27	14.47	46.33	42.04	26.28	15.80
Financial Costs	90.88	91.77	98.77	75.68	86.13	174.00
РВТ	272.93	276.27	72.28	59.60	435.31	641.92
PBT %	6.66%	5.04%	1.37%	1.32%	6.33%	6.24%
Тах	37.93	28.73	-23.6	4.76	83.86	165.50
PAT Before Minority Interest	234.98	216.3	95.85	54.8	328.62	487.15
PAT before MI %	5.73%	3.95%	1.81%	1.21%	4.78%	4.73%
PAT After Minority Interest	190.35	213.21	66.19	43.7	305.42	452.11
PAT after MI %	4.64%	3.89%	1.25%	0.97%	4.44%	4.39%
Basic EPS	2.79	3.13	0.97	0.64	4.78	6.42



24


Financials

Balance Sheet

INR Million

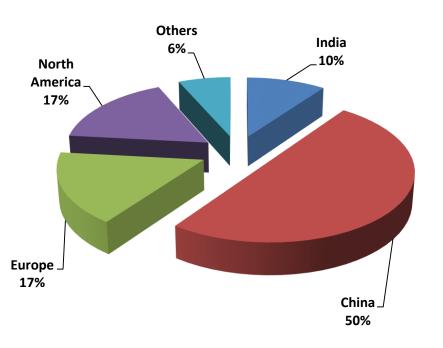
Particulars	FY 2012-13	FY 2013-14	FY 2014-15	FY 2015-16	FY 2016-17	FY 2017-18			
SOURCES OF FUNDS									
Share Capital	136.25	136.35	136.51	136.74	136.93	137.40			
Share Application Money	-	-	-	-	-	-			
Reserves & Surplus	857.65	981.09	1,023.71	1,054.87	1,364.47	1,759.39			
Minority Interest	80.38	58.22	74.37	49.81	46.54	49.04			
Total Shareholder Funds	1,074.28	1,175.66	1,234.59	1,241.42	1,547.94	1,945.83			
DEBT									
Long Term Borrowings	144.05	70.93	14.67	62.93	198.19	148.16			
Long Term Liabilities	12.78	18.01	10.89	12.37	16.60	38.03			
Total Sources of Funds	1,231.11	1,264.60	1,260.15	1,316.72	1,762.73	2,132.02			
APPLICATION OF FUNDS									
NON CURRENT ASSETS									
Tangible & Intangible Assets	441.12	605.89	538.85	539.24	680.86	1,089.12			
Capital Work in Progress	128.35	62.29	61.38	154.19	324.43	238.78			
Long Term Loans & Advances	36.63	32.68	39.21	57.70	45.08	23.01			
Other Non Current Assets	64.86	69.09	84.99	61.11	108.08	100.46			
Investments	1.46	0.19	0.41	0.44	0.36	0.37			
Total Fixed Assets	672.42	770.14	724.84	812.68	1,158.81	1,451.74			
CURRENT ASSETS									
Inventories	683.51	622.87	894.57	753.87	1,093.69	1,584.83			
Current Investments	85.81	-	-	-	10.35	12.66			
Trade Receivables	432.22	501.55	265.45	295.59	602.67	1,131.54			
Cash & Cash Equivalents	37.06	35.33	66.80	85.93	102.65	62.72			
Short Term Loans & Advances	247.25	330.44	491.60	442.98	82.97	127.73			
Other Current Assets	3.48	9.45	58.20	6.55	500.40	546.70			
Total Current Assets	1,489.33	1,499.64	1,776.62	1,584.92	2,392.73	3,466.18			
CURRENT LIABILITIES									
Trade Payables	217.39	79.77	130.40	81.88	141.00	474.86			
Other Current Liabilities	153.17	132.76	129.38	59.31	226.38	198.29			
Short Term Provisions	24.75	51.33	25.14	22.08	4.12	5.26			
Short Term Borrowings	535.33	741.32	956.39	917.62	1,417.32	2,107.51			
Total Current Liabilities	930.64	1,005.18	1,241.31	1,080.88	1,788.82	2,785.92			
Net Current Assets	558.69	494.46	535.31	504.04	603.91	680.26			
Total Application of funds	1,231.11	1,264.60	1,260.15	1,316.72	1,762.73	2,132.02			

- Net Worth grown by 6 times during last 7 years
- ➢ Market Cap is ~INR 11,500 Million
- Average Dividend Payout @26% since last 5 years
- Low Long Term Debt and Financial Leverage.





Lead Production by Region



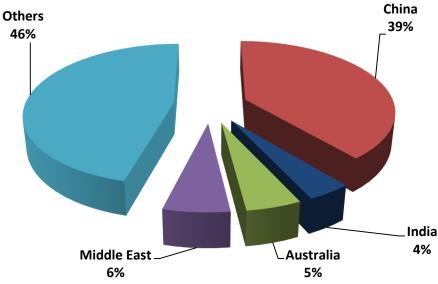
- Global Lead demand 12 Million MT.
- Indian Lead demand 0.9 Million MT.
- Secondary Lead producers cater to about 55% of Indian Lead demand.

Growth Drivers of Lead Industry

- Automobile Sector
- Telecom Sector
- Power Sector- Solar, Wind & Invertors
- Industrial Applications- UPS & Radiation protection

Expected growth rate
Global - 3%, Asia - 10%, India - 12%

Aluminum Production by Region



- Global Aluminum demand 50 Million MT.
- Indian Aluminum demand 4 Million MT.
- Low recycling rates for Aluminum in India opens endless opportunities in the sector

Growth Drivers of Aluminium Industry

- Aerospace Industry
- Die Casting / Industrial applications
- Automotive Industry
- Electronic and Electrical applications

Expected growth rate
Global – 4%, Asia – 9.50%, India – 11%



Growth Strategy

Manufacturing

Diversification

- Plastic / PET Recycling
- Aluminum Recycling
- Paper Recycling
- Expand Global Manufacturing Presence
 - Africa
 - Latin America
- Indian Manufacturing facility in Southern India at Chittoor.
- New manufacturing facility in Mundra, Gujarat.
- Focus on Value Added Products
- R&D initiatives for cost reduction

Sales

Procurement

- New Procurement centres
 - Latin America
 - North America
 - Africa
- Strengthen procurement network in Northern & Western India
- Setup collection centers in South India

- LME Brand Registration
- Entry in 'Niche' market
- Strengthen marketing network globally
- Enhance market share in Domestic Territory
- Focus on Value Added & Customized Products

The Journey Continues ...

Thank you!



Disclaimer

Certain statements in this document may be forward-looking statements. Such forward-looking statements are subject to certain risks and uncertainties like regulatory changes, local political or economic developments, and many other factors that could cause our actual results to differ materially from those contemplated by the relevant forward-looking statements. Gravita India will not be in any way responsible for any action taken based on such statements and undertakes no obligation to publicly update these forward-looking statements to reflect subsequent events or circumstances.





Corporate Profile



We Recycle to Save Environment

Presentation Structure





Corporate Overview



Business Overview



Industry Overview



Growth Strategy



Corporate Overview **Key Highlights**

Leader in Indian Lead Recycling Industry Established in 1992.

Global Manufacturing and Marketing footprints

Executed Turnkey Eco-friendly Lead Recycling Projects across the Globe

Anchored by enthusiastic and motivated team of experienced professionals

More than 63% revenue flow from International market. Revenue CAGR 36% & PAT CAGR is 33% in last 10 Years.

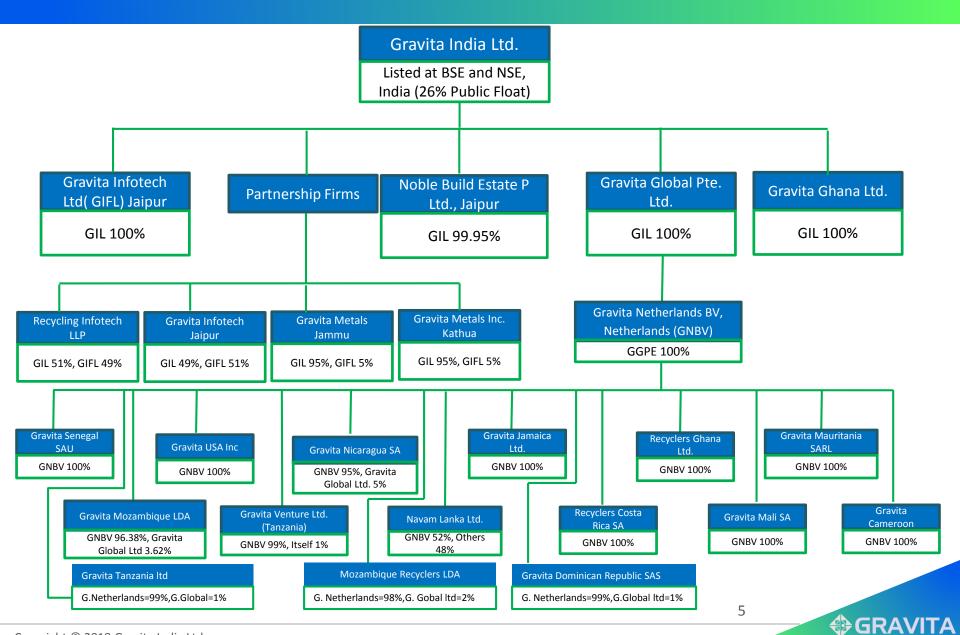
The company's product caters to the Auto, Telecom, Power, Nuclear and Medical industry.

High Standards of Corporate Governance and Corporate Social Responsibility

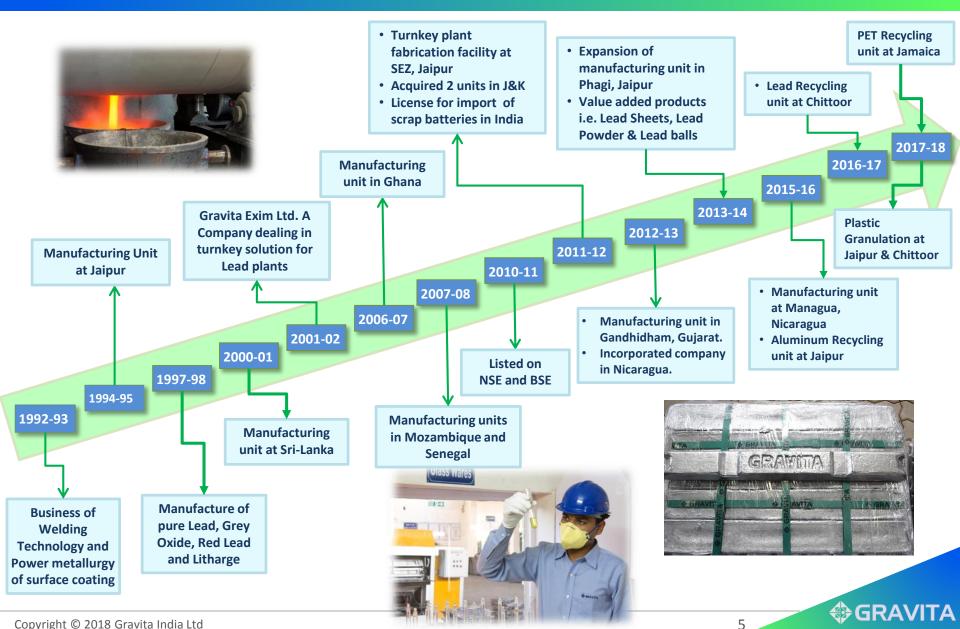
Listed in India's Prestigious Stock Exchanges BSE & NSE in 2010



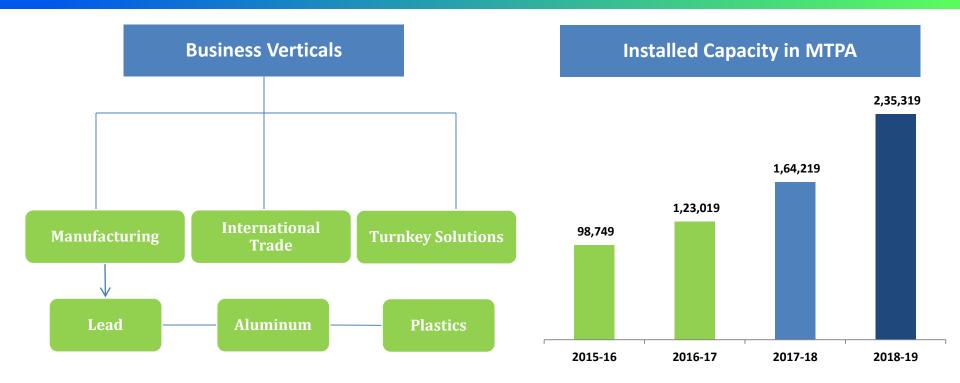
About Us



Key Milestones



Corporate Overview About Us



	2016-17			2017-18			2018-19		
	Lead	Aluminum	Plastics	Lead	Aluminum	Plastics	Lead	Aluminum	Plastics
India	89,419	6,000	-	107,819	12,000	6000	96,319	12,000	21,000
Overseas	24,000	-	3,600	24,000	-	14,400	60,000	7,600	38,400
Sub Total	113,419	6,000	3,600	131,819	12,000	14,400	156,319	19,600	59,400
Total Capacity	123,019		164,219			235,319			



Dr. M. P. Agarwal (Chairman)

- M.B.B.S. in 1956 and then M.D. in General Medicine
- Worked in the Department of Medical & Health, Government of Rajasthan from 1958 to 1992
- Engaged himself in the business of Lead Manufacturing and trading with his technocrat son to gather vast 25 years of experience in the Lead Metal Industry
- Guiding force and source of inspiration to the Gravita Team



Mr. Rajat Agrawal (Managing Director)

- B.E. (Mech) from MREC. He has led Gravita since 1992
- Instrumental in leading the company to becoming the #1 player in the lead recycling industry in India
- Astute stategist with over 25 years of experience in the industry
- Oversees general management and strategic initiatives

Key Management Personnel



Mr. Vijendra Singh Tanwar (Director, New Business Development)

- A Commerce Graduate with a penchant for business development
- 26 years of Experience in Business Development & Business analysis
- Oversees Latin American Centres



Mr. Naveen Prakash Sharma (SBU Head-Aluminium)

- 25 years of experience of working within the Mining and Metals industry
- BE (Metallurgy) from MREC, Jaipur and MBA from R.A. Poddar Institute of Management, Jaipur
- Joined Gravita India Limited in 2006. Prior to Gravita, he worked in various capacities at Hindalco Industries Limited, Pennar Aluminum and Finolex Cables



Mr. Yogesh Malhotra (SBU Head - Plastics)

- Over 24 years of National and International experience and expertise in the Asia Pacific markets are vital assets for our organization
- Engineering graduate with a BE (Mechanical) degree from MNIT, Jaipur and an MBA from National University of Singapore, Singapore
- Prior to Joining Gravita in 2012, he served in various capacities at Blue Star, Castrol and Eurochem

Key Management Personnel



Mr. Vijay Kumar Pareek (SBU Head - Lead)

- A wealth of experience of over 25 years in the sales and marketing sphere
- Joined Gravita India Limited in 2012, having previously been employed at Larsen & Tubro, Grasim and The Aditya Birla Group
- BE Metallurgy (Gold Medalist) from MREC, Jaipur and an MBA from Global U21, Singapore



Mr. Sandeep Chaudhary (Vice President, Procurement, Imports)

- BE (Civil) from MREC, Jaipur and is a life member of the Indian Concrete Institute, The Institute of Engineers and the Indian Roads Congress
- Over 24 years of experience within the real estate, infrastructure and civil construction industry
- Associated with Gravita India Limited since 2009. Prior to which he was worked at Ansal API,
 Omaxe and DLF



Mr. Sanjay Singh Baid (Vice President, Overseas Operations)

- 24 years of experience in the manufacturing and metallurgy sphere. His knowledge of the domestic market is a key differentiator for Gravita
- Joined Gravita India Limited in 2012. Prior to Gravita, he has worked in various capacities at JSW Steel Limited, Hero Cycles and Comet Steel Limited
- BE (Metallurgy) from MREC, Jaipur



Mr. Sunil Kansal (Chief Financial Officer)

- Over 23 years of experience in a gamut of activities covering all financial aspects
- Qualified Chartered Accountant and holds Bachelors and Masters Degrees in Commerce from Rajasthan University
- Joined Gravita in 2008 as Deputy General Manager, Finance and prior to this he was engaged with Jaipur Rugs Company Pvt Ltd.



Global Collection Network





66 Global access to cheaper raw material. 99

Manufacturing Facilities



Americas

- Nicaragua
- Jamaica
- Costa Rica
- Dominican Republic

Africa

- Ghana
- Senegal
- Mozambique
- Tanzania
- Mauritania
- Mali

Asia

- India (Jaipur, Rajasthan)
- India (SEZ, Jaipur, Rajasthan)
- India (Jammu, J&K)
- India (Kathua, J&K)
- India (Gandhidham, Gujarat)
- Sri Lanka
- India (Chittoor, AP)
- India (Mundra, Gujarat)

EXISTING PLANTS

UPCOMING VENTURES



Existing Manufacturing facilities across 7 Countries and 3 Continents.





Indian Manufacturing Facilities



Gravita India Ltd Unit -I

- Flagship plant at Jaipur, Rajasthan
- Manufacturing of Re-melted Lead, Pure Lead, Lead Alloys, Lead Sheet, Lead powder, Lead Shots, Lead oxides, Aluminum Alloy Ingots, Plastic Granules.
- 53,319 MTPA Capacity



Gravita India Ltd Unit -II

- Established at Gandhidham, Gujarat
- Manufacturing of Pure Lead and Lead Alloys
- 70 KM from Mundra Port for efficient logistics
- 19,500 MTPA Capacity



Gravita India Ltd Unit -IV

- Established at Chittoor, Andhra Pradesh
- Manufacturing of Pure Lead, Lead Alloys and Plastic Granules
- 160 KM from Chennai Port for efficient logistics
- 28,000 MTPA Capacity

Indian Manufacturing Facilities



Gravita India Unit-III (SEZ Unit)

- Established at Special Economic Zone, Jaipur
- Manufacturing and supply of Turnkey projects and engineering solutions.



Gravita Metals

- Manufacturing of Pure Lead and Lead Alloys
- Fiscal benefits available in J&K
- 19,000 MTPA Capacity



Gravita Metal Inc.

- Acquired Lead Recycling plant at Kathua, J&K
- Manufacturing of Re-melted Lead Ingots, Pure Lead and Lead Alloys
- Fiscal benefits available in J&K
- 6,000 MTPA Capacity

Overseas Manufacturing Facilities



Navam Lanka Ltd.

- Established at Mirigama Industrial Zone, Sri Lanka
- Manufacturing of Re-melted Lead Ingots, Pure Lead and Lead Alloys
- 9,000 MTPA Capacity



Gravita Ghana Ltd.

- Established at Tema, Ghana
- · Benefits of Free Zone
- Manufacturing of Re-melted Lead Ingots and Trading of Non Ferrous Metal Scrap
- 6,000 MTPA Capacity



Gravita Mozambique LDA

- Established at Maputo, Mozambique
- Manufacturing of Re-melted Lead Ingots and Trading of Non Ferrous Metal Scrap
- Recently shifted its operations to Free Zone at Maputo
- 4,500 MTPA Capacity

Overseas Manufacturing Facilities



Gravita Senegal SAU

- Established at Dakar, Senegal
- Manufacturing of Refined Lead Ingots and Plastic Granules
- 4,500 MTPA Capacity



Gravita Nicaragua S.A.

- Established at Managua, Nicaragua
- Manufacturing of PET Flakes, Plastic Granules and trading of Non Ferrous Metals
- 9,600 MTPA Capacity



Gravita Jamaica Ltd.

- Established at Jamaica
- Manufacturing of PET Flakes & Plastic Granules
- 4,800 MTPA Capacity

Global Sales Footprint



- Brazil
- Chile
- Honduras
- Nicaragua
- Trinidad & Tobago
- United States

- Algeria
- Egypt
- Ethiopia
- Ghana
- Kenya
- Madagascar

- Nigeria
- Senegal
- South Africa
- Sudan
- Tanzania
- Uganda
- · Mozambique · Zambia

Oceania

Australia

SEBANG

- Bangladesh
- India
- Indonesia
- Iran
- Iraq
- Japan
- Jordan
- Kazakhstan
- **Kuwait**
- Malaysia
- Myanmar
- Pakistan

- **Philippines**
- China **Qatar**
 - Sri Lanka
 - Saudi Arabia
 - **Singapore**
 - **South Korea**
 - Taiwan
 - Thialand
 - Turkey UAE
 - Uzbekistan
 - Vietnam
 - Yemen

Europe

- Albania
- Belgium
- Croatia
- Germany
- Hungary
- Ireland
- Italy Kosovo
- Netherlands
- Poland
- Russia
- Spain









POLYCAB













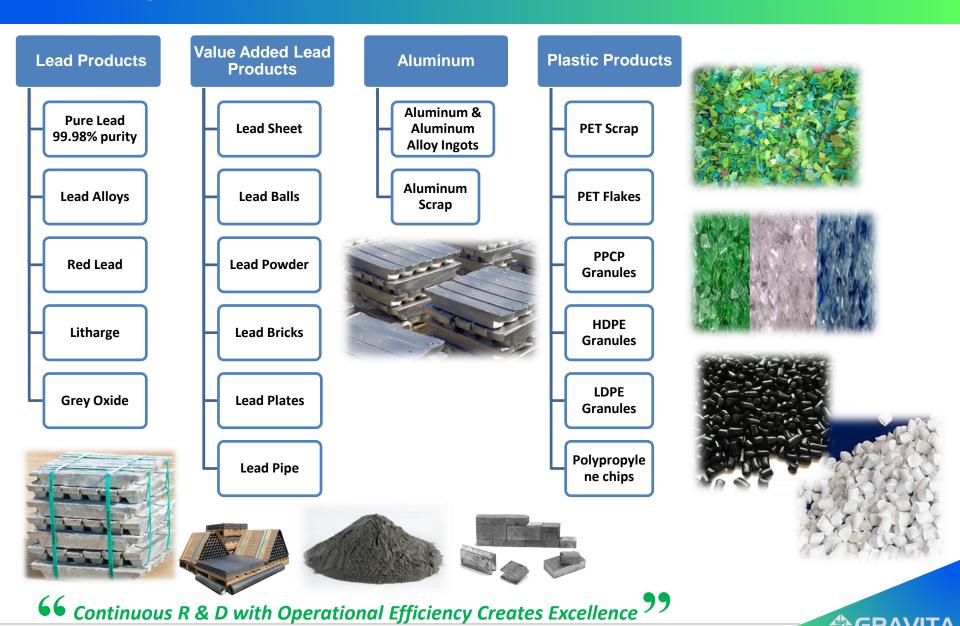








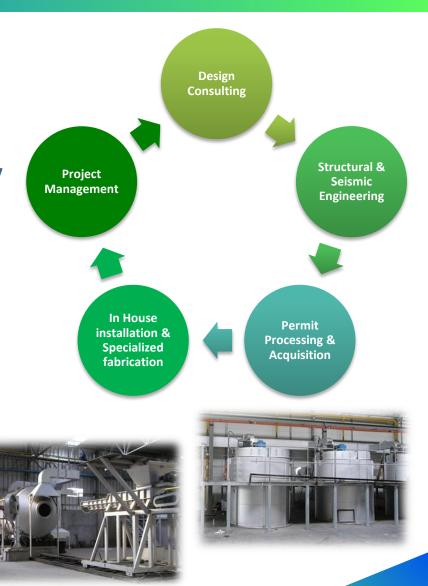
Product Spectrum



Turnkey Solutions

- Manufacturer of Eco-friendly Lead Recycling plants &
 Pollution Control equipment.
- Turnkey plants established in 40+ countries.
- Full compliance with Regulatory, Technical and safety norms.
- Customer Support & Technical Consultancy.





Recognitions, Awards & Certifications

- Star Export House Recognized by Govt. of India
- COSIA Entrepreneurship Appreciation Award 2011
- MSME National Award 2010
- Business Excellence Award
- Business Today Green SME Award
- Udyog Bharti Award
- Indian Achievers Award
- Business Leadership Award
- Nirvat Shiromani Award
- Rastriya Vikas Ratan Award
- Non Ferrous Best Performance Award 2014-15
- Niryat Shree Award for the 2nd time by President of India.
- Best Employer 2015 Award .
- ➤ FIEO Northern Region Export Excellence Award 2016

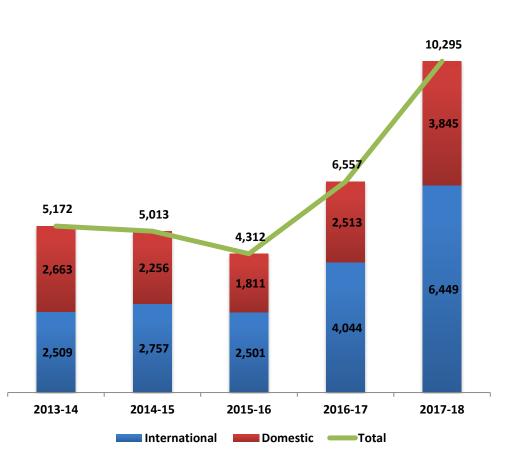


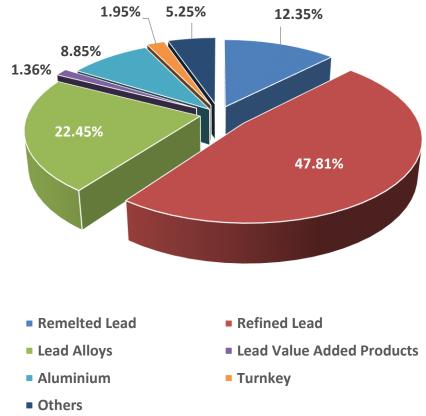


Revenue Overview

Revenue Analysis (In INR Millions)

Product-wise Revenue FY 2017-18

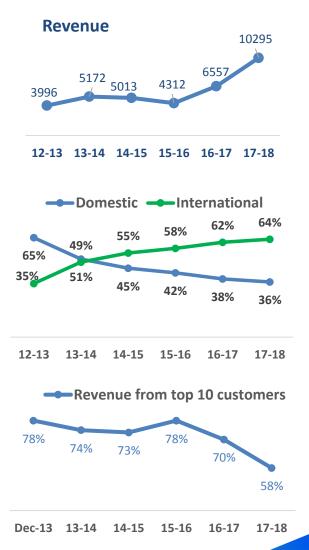




Profit & Loss Statement

INR Million

B 11 1	Year Ended					
Particulars	31.03.2013	31.03.2014	31.03.2015	31.03.2016	31.03.2017	31.03.2018
Total Operating Income	4098.74	5,481.12	5,282.61	4,513.40	6,881.35	10,294.79
Y-o-Y Growth	52.53%	33.73%	-3.62%	-14.56%	52.46%	49.60%
Excise Duty	102.94	309.35	269.73	201.42	333.02	120.74
Cost of Raw Material	2,743.45	4,018.88	4,006.84	3,095.27	5,058.29	8,347.37
Purchase of Stock in Trade	657.75	257.63	339.48	403.45	135.45	180.2
Change in Inventory	-163.15	-43.62	-94.41	79.72	-41.7	-442.21
cogs	3,238.05	4,232.89	4,251.91	3,578.44	5,152.04	8,085.36
Gross Margin	757.75	938.88	760.97	733.54	1,396.29	2,088.69
Gross Margin %	18.49%	17.13%	14.41%	16.25%	20.29%	20.29%
Employee Expenses	173.44	218.92	251.51	245.75	358.097	520.568
Other Expenses	228.9	306.05	321.11	327.46	484.5	681.1
Total Expenses	402.34	524.97	572.62	573.21	842.60	1201.67
EBITDA	355.41	413.91	188.35	160.33	553.69	887.02
EBITDA %	8.67%	7.55%	3.57%	3.55%	8.05%	8.62%
Depreciation	21.87	60.34	63.63	67.09	58.53	86.9
EBIT	333.54	353.57	124.72	93.24	495.16	800.12
EBIT %	8.14%	6.45%	2.36%	2.07%	7.20%	7.77%
Other Income	30.27	14.47	46.33	42.04	26.28	15.80
Financial Costs	90.88	91.77	98.77	75.68	86.13	174.00
PBT	272.93	276.27	72.28	59.60	435.31	641.92
PBT %	6.66%	5.04%	1.37%	1.32%	6.33%	6.24%
Тах	37.93	28.73	-23.6	4.76	83.86	165.50
PAT Before Minority Interest	234.98	216.3	95.85	54.8	328.62	487.15
PAT before MI %	5.73%	3.95%	1.81%	1.21%	4.78%	4.73%
PAT After Minority Interest	190.35	213.21	66.19	43.7	305.42	452.11
PAT after MI %	4.64%	3.89%	1.25%	0.97%	4.44%	4.39%
Basic EPS	2.79	3.13	0.97	0.64	4.78	6.42



24


Financials

Balance Sheet

INR Million

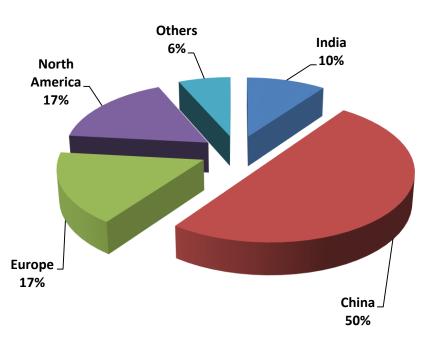
Particulars	FY 2012-13	FY 2013-14	FY 2014-15	FY 2015-16	FY 2016-17	FY 2017-18		
SOURCES OF FUNDS								
Share Capital	136.25	136.35	136.51	136.74	136.93	137.40		
Share Application Money	-	-	-	-	-	-		
Reserves & Surplus	857.65	981.09	1,023.71	1,054.87	1,364.47	1,759.39		
Minority Interest	80.38	58.22	74.37	49.81	46.54	49.04		
Total Shareholder Funds	1,074.28	1,175.66	1,234.59	1,241.42	1,547.94	1,945.83		
DEBT								
Long Term Borrowings	144.05	70.93	14.67	62.93	198.19	148.16		
Long Term Liabilities	12.78	18.01	10.89	12.37	16.60	38.03		
Total Sources of Funds	1,231.11	1,264.60	1,260.15	1,316.72	1,762.73	2,132.02		
APPLICATION OF FUNDS								
NON CURRENT ASSETS								
Tangible & Intangible Assets	441.12	605.89	538.85	539.24	680.86	1,089.12		
Capital Work in Progress	128.35	62.29	61.38	154.19	324.43	238.78		
Long Term Loans & Advances	36.63	32.68	39.21	57.70	45.08	23.01		
Other Non Current Assets	64.86	69.09	84.99	61.11	108.08	100.46		
Investments	1.46	0.19	0.41	0.44	0.36	0.37		
Total Fixed Assets	672.42	770.14	724.84	812.68	1,158.81	1,451.74		
CURRENT ASSETS								
Inventories	683.51	622.87	894.57	753.87	1,093.69	1,584.83		
Current Investments	85.81	-	-	-	10.35	12.66		
Trade Receivables	432.22	501.55	265.45	295.59	602.67	1,131.54		
Cash & Cash Equivalents	37.06	35.33	66.80	85.93	102.65	62.72		
Short Term Loans & Advances	247.25	330.44	491.60	442.98	82.97	127.73		
Other Current Assets	3.48	9.45	58.20	6.55	500.40	546.70		
Total Current Assets	1,489.33	1,499.64	1,776.62	1,584.92	2,392.73	3,466.18		
CURRENT LIABILITIES								
Trade Payables	217.39	79.77	130.40	81.88	141.00	474.86		
Other Current Liabilities	153.17	132.76	129.38	59.31	226.38	198.29		
Short Term Provisions	24.75	51.33	25.14	22.08	4.12	5.26		
Short Term Borrowings	535.33	741.32	956.39	917.62	1,417.32	2,107.51		
Total Current Liabilities	930.64	1,005.18	1,241.31	1,080.88	1,788.82	2,785.92		
Net Current Assets	558.69	494.46	535.31	504.04	603.91	680.26		
Total Application of funds	1,231.11	1,264.60	1,260.15	1,316.72	1,762.73	2,132.02		

- Net Worth grown by 6 times during last 7 years
- Market Cap is ~INR 11,500 Million
- Average Dividend Payout @26% since last 5 years
- Low Long Term Debt and Financial Leverage.





Lead Production by Region



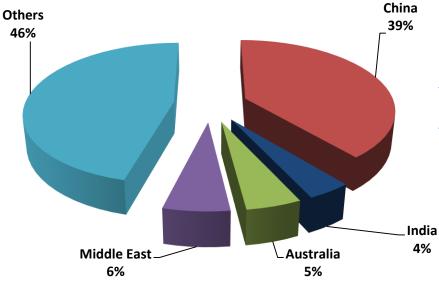
- Global Lead demand 12 Million MT.
- Indian Lead demand 0.9 Million MT.
- Secondary Lead producers cater to about 55% of Indian Lead demand.

Growth Drivers of Lead Industry

- Automobile Sector
- Telecom Sector
- Power Sector- Solar, Wind & Invertors
- Industrial Applications- UPS & Radiation protection

Expected growth rate Global - 3%, Asia - 10%, India - 12%

Aluminum Production by Region



- Global Aluminum demand 50 Million MT.
- Indian Aluminum demand 4 Million MT.
- Low recycling rates for Aluminum in India opens endless opportunities in the sector

Growth Drivers of Aluminium Industry

- Aerospace Industry
- Die Casting / Industrial applications
- Automotive Industry
- Electronic and Electrical applications

Expected growth rate
Global – 4%, Asia – 9.50%, India – 11%



Growth Strategy

Manufacturing

Diversification

- Plastic / PET Recycling
- Aluminum Recycling
- Paper Recycling

- Latin America

- Africa

Expand Global

 Indian Manufacturing facility in Southern India at Chittoor.

Manufacturing Presence

- New manufacturing facility in Mundra, Gujarat.
- Focus on Value Added Products
- R&D initiatives for cost reduction

Sales

Procurement

- New Procurement centres
 - Latin America
 - North America
 - Africa
- Strengthen procurement network in Northern & Western India
- Setup collection centers in South India

- LME Brand Registration
- Entry in 'Niche' market
- Strengthen marketing network globally
- Enhance market share in Domestic Territory
- Focus on Value Added & Customized Products

The Journey Continues ...

Thank you!



Disclaimer

Certain statements in this document may be forward-looking statements. Such forward-looking statements are subject to certain risks and uncertainties like regulatory changes, local political or economic developments, and many other factors that could cause our actual results to differ materially from those contemplated by the relevant forward-looking statements. Gravita India will not be in any way responsible for any action taken based on such statements and undertakes no obligation to publicly update these forward-looking statements to reflect subsequent events or circumstances.



Email: info@gravitaindia.com